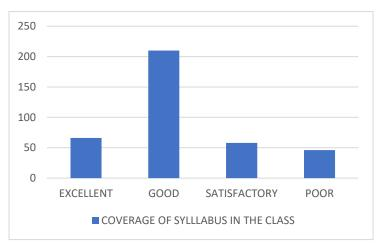


### Ref. No.....

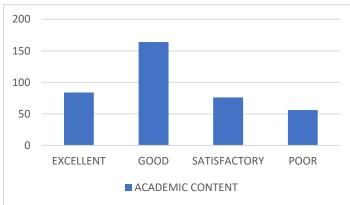
Date.....

# FEEDBACK REPORT: STUDENTS BIRSA MUNDA COLLEGE 2022-23

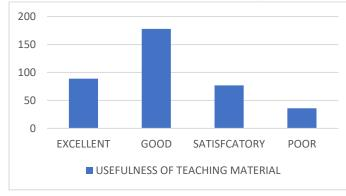
#### **1.COVERAGE OF SYLLABUS IN THE CLASS**



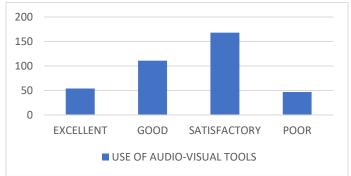
#### 2.ACADEMIC CONTENT



### 3. USEFULNESS OF TEACHING MATERIAL





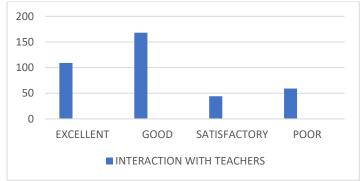


### 4. USE OF AUDIO- VISUAL TOOLS IN CLASS LECTURES

#### 5. EVALUATION PROCESS



### 6. INTERACTION WITH TEACHERS

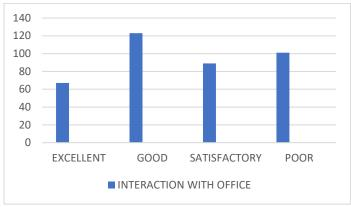


#### 7. FAIRNESS OF EVALUATION





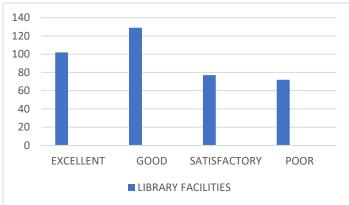
#### 8. INTERACTION WITH OFFICE



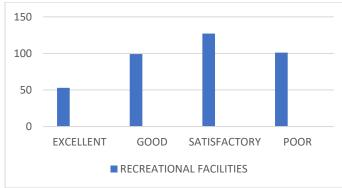
### 9. INTERACTION WITH PRINCIPAL



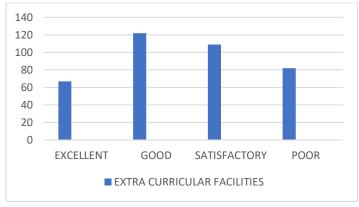
### **10. LIBRARY FACILITIES**



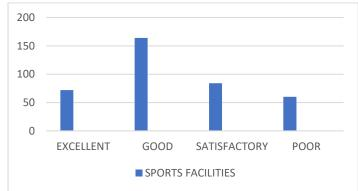
### **11. RECREATIONAL FACILITIES**



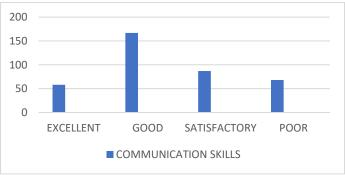
### **12. EXTRA CURRICULAR FACILITIES**



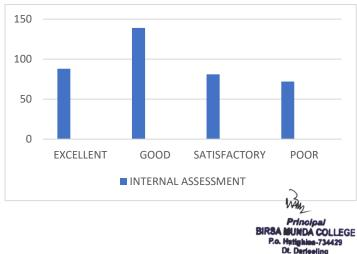
#### **13. SPORTS FACILITIES**

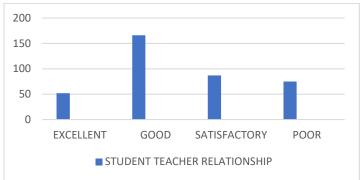


## **14. COMMUNICATION SKILLS OF TEACHERS**



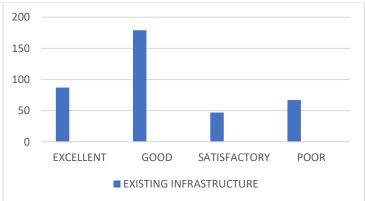
#### **15. INTERNAL ASSESSMENT**



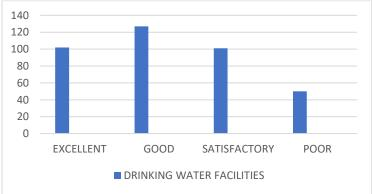


#### **16. STUDENT – TEACHER RELATIONSHIP**

#### **17. EXISTING INFRASTRUCTURE**



### **18. DRINKING WATER FACILITIES**







#### **20. OVERALL RATING**



## **RESPONSES IN PERCENTAGE**

	EXCELLENT	GOOD	SATISFACTORY	POOR
Q1	18	55	15	12
Q2	22	43	20	15
Q3	23	47	20	10
Q4	14	29	44	13
Q5	31	49	9	11
Q6	29	44	11	16
Q7	22	46	21	11
Q8	18	32	23	27
Q9	18	34	24	24
Q10	27	34	20	19
Q11	14	26	33	27
Q12	18	32	29	21
Q13	19	43	22	16
Q14	15	44	23	18
Q15	23	37	21	19
Q16	14	44	22	20
Q17	23	47	12	18
Q18	27	33	27	13
Q19	34	35	18	13
Q20	18	47	18	17

The thorough analysis offers insightful information about the institute's advantages and disadvantages. It provides information on upcoming development and enhancement plans. Although the institution has many positive attributes, including excellent instruction, a fair evaluation process, sports facilities, a library, and parking and drinking areas, the analysis also reveals areas where the recreational facilities and student-teacher interaction could use improvement.